





FLOAT SWITCH - PUMP DUTY

2900 MERCURY SERIES - WIDE ANGLE FLOAT SWITCH

GENERAL

DESIGNED FOR OPERATING SEWAGE PUMPS TO CONTROL LIQUID LEVEL IN SUMPS. THE FLOAT SWITCH CAN ALSO BE UTILIZED TO SIGNIFY SPECIFIC WATER LEVELS OR FOR DIRECT ALARM ACTUATION.

SWITCH VARIATIONS

NORMALLY OPEN (N/O)

THE CONTACTS ARE OPEN (OR OFF) IN THE HANGING POSITION. AS THE FLOAT RISES 45° ABOVE HORIZONTAL, THE CONTACTS BECOME CLOSED AND ACTUATE (TURN ON) THE SWITCH. THIS FLOAT IS GENERALLY USED IN PUMP DOWN APPLICATIONS.

NORMALLY CLOSED (N/C)

THE CONTACTS ARE CLOSED (OR ON) IN THE HANGING POSITION. AS THE FLOAT RISES 45° ABOVE HORIZONTAL, THE CONTACTS BECOME OPEN AND ACTUATE (TURN OFF) THE SWITCH. THIS FLOAT IS GENERALLY USED IN PUMP UP APPLICATIONS.

SINGLE POLE, DOUBLE THROW (SPDT)

A VARIATION OF THE PREVIOUSLY LISTED SWITCHES. THIS FLOAT SWITCH CAN BE WIRED TO OPERATE AS EITHER (BUT NOT BOTH) A NORMALLY OPEN OR NORMALLY CLOSED SWITCH BASED ON THE USER'S NEED.

SWITCH SPECIFICATIONS

2900 SERIES MERCURY FLOAT SWITCHES ARE DESIGNED TO OPERATE UNDER THE FOLLOWING PARAMETERS.

MINIMUM OPERATING TEMPERATURE - 32 DEGREES F.

MAXIMUM OPERATING TEMPERATURE - 170 DEGREES F.

ELECTRICAL RATING - 13 AMP – 120 VAC.

ELECTRICAL RATING - ½ H.P. @ 120 VAC or 1 H.P. @ 240 VAC ACTUATION POINT - 45° ABOVE / BELOW HORIZONTAL.

POWER CORD SPECIFICATIONS

CONDUCTOR CORD – PHYSICAL - CHLORINATED POLY ETHYLENE.

ELECTRICAL FOR N/O OR N/C SWITCH - 16 AWG 2, TYPE SJOOW-300 VOLT.

ELECTRICAL FOR SPDT SWITCH - 16 AWG 3, TYPE SJOOW-300 VOLT.

OPTIONAL 120 VAC OR 240 VAC PIGGY BACK PLUG

FLOAT SPECIFICATIONS

DURABLE POLYPROPYLENE MATERIAL CONSTRUCTION.
LEAK PROOF, SHOCK PROOF, AND IMPACT RESISTANT.
RESISTANT TO SEWAGE AND WASTEWATER APPLICATIONS.
FOR USE WITH INTRINSICALLY SAFE CIRCUITS. 6" TO 30" PUMPING RANGE

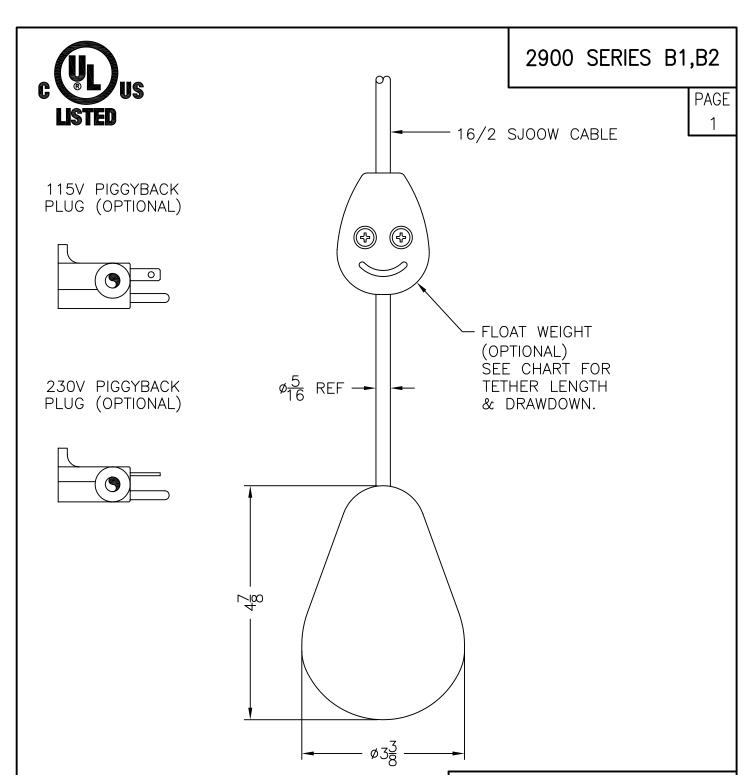
OPTIONAL CORD MOUNTING ASSEMBLIES AVAILABLE (NOT SHOWN)

ZINC PLATED CAST IRON CORD WEIGHT - 1.22 LBS.

POLYPROPYLENE CABLE CLAMP WITH STAINLESS STEEL BAND

CONERY MFG INC info@conerymfg.com

1380 ENTERPRISE PARKWAY PH (419) 289-1444 ASHLAND, OH 44805 FAX (419) 281-0366



ALL INFORMATION CONTAINED IN THIS DRAWING IS CONFIDENTIAL AND PROPRIETARY TO CONERY MFG, INC.

CHANGES	TOLERANCES	DRAWN BY	DATE
F	DECIMALS .xxx = ±.005	D. MIDDLETON	03/18/04
D D	.XX = ±.010 FRACTIONAL X/X = ±.1/64 ANGLES X' = ±1/2'	MATERIAL SPECIFICATION:	
С		WIDE ANGLE	
A		FLOAT SW	ITCH



SPECIFICATION SHEET MERCURY FLOAT

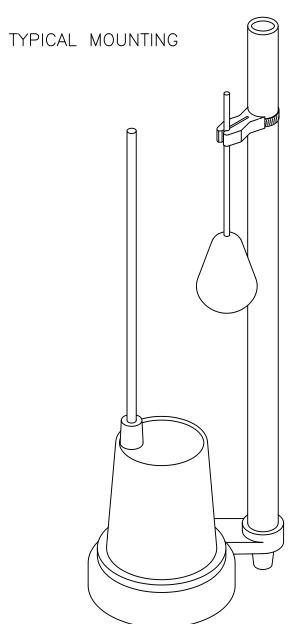
SCALE: PART NO.

HALF 2900 SERIES B1,B2

NOTE: ALL ELECTRICAL DIAGRAMS SHOWN ARE EXAMPLES ONLY, CONSULT WITH LOCAL ELECTRICAL AUTHORITIES AND CODES. DO NOT USE THESE PRODUCTS IN GASOLINE, VOLATILES, OTHER COMBUSTIBLES.

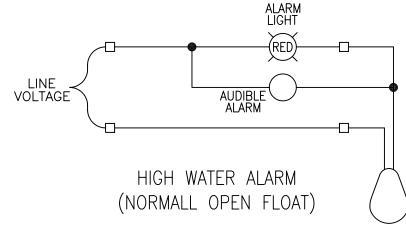
2900 SERIES B1, B2

PAGE 2



FOR PUMP DOWN USE (NORMALLY OPEN FLOAT)

FOR PUMP UP USE (NORMALLY CLOSED FLOAT)



ALL INFORMATION CONTAINED IN THIS DRAWING IS CONFIDENTIAL AND PROPRIETARY TO CONERY MFG, INC.

 $X^* = \pm 1/2^*$

	CHANGES	TOLERANCES	DRAWN BY	DATE
F		DECIMALS .xxx = ±.005	D. MIDDLETON	03/18/04
E		$.XXX = \pm .005$ $.XX = \pm .010$	MATERIAL SPECIFICATION:	
		FRACTIONAL	WATERWALE OF EON TOWNTON.	
С		$X/X = \pm .1/64$	WIDE ANGLE	
В		ANGLES	FLOAT SW	ITCH



SPECIFICATION SHEET MERCURY FLOAT

SCALE: PART NO.

NONE 2900 SERIES B1,B2